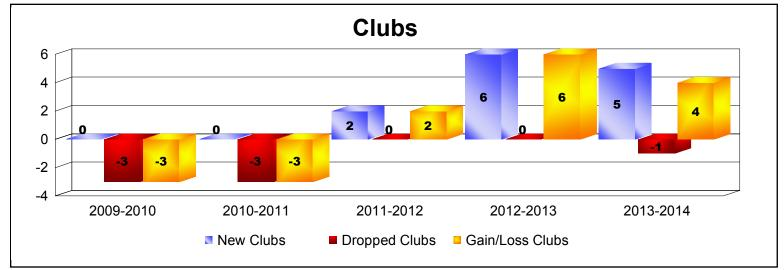
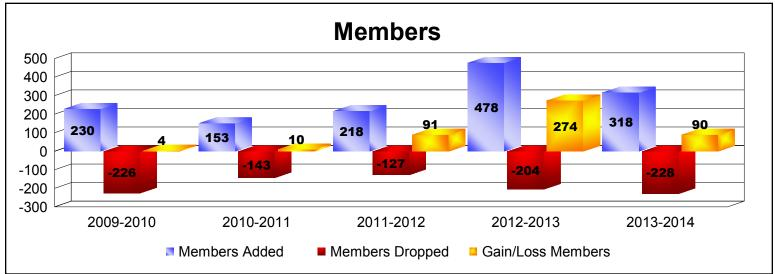
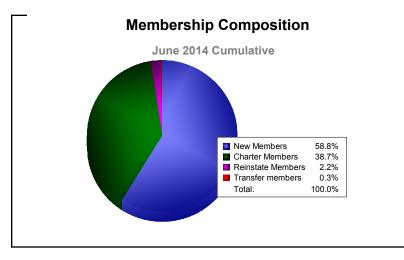
District F 2

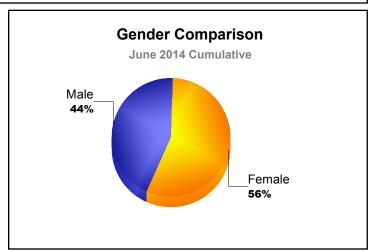
As of June 2014 Cumulative

Year	New Clubs	Dropped Clubs	Gain/ Loss Clubs	New Members	Charter Members	Reinstate Members	Transfer Members	Total Member Added	Total Members Dropped	Gain/ Loss Members
2009-2010	0	-3	-3	169	0	52	9	230	-226	4
2010-2011	0	-3	-3	140	0	9	4	153	-143	10
2011-2012	2	0	2	119	88	10	1	218	-127	91
2012-2013	6	0	6	263	192	20	3	478	-204	274
2013-2014	5	-1	4	187	123	7	1	318	-228	90
Average	3	-1	1	176	81	20	4	279	-186	94









MBR0065 Page 1 of 1 9/2/2014 12:32:36PM